

Comparison microscope

CM-3492 DIGITAL COMPARISON MICROSCOPE

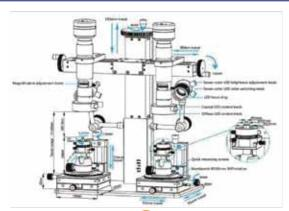
- Optical Magnification of Lines 0.83X~10X
- Dual Lens 8.0MP+8.0MP Preview And Snapshot
- 7 Colors Illuminations To Display More Details
- X/Y/Z/R Axis Fine Tuning Workbench
- Extra-hard Wear-resistant Aluminum Alloy Housing
- Dedicated Measurement Software



CM	l-3492 Digital Forensic Comparison Microscope Specification
	Hardware configuration
Image Sensor	SONY IMX274 COMS Sensor
Expose Mode	Rolling Shutter
Maximum Resolution	3840 x 2160 (8,294,400 pixels)
Sensor Optical Format	1/2.5"
Pixel Size	1.62µm x 1.62µm
Dynamic Range	>80dB
SNRmax	≥50dB
Spectral Charactristics	380-650nm
Exposure Capability	Real-time Auto, Single Auto, Manual Adjustment
White Balance	Real-time Auto, Single Auto, Manual Adjust R G B Seperately
Record Format	Snapshot
	Optical Parameters
Optical Magnification Of	0.83x~10x
Optical Resolution Of	5um
Working Distance(mm)	72mm
Observation Range (mm)	0.65x0.36~8.2x4.6mm
Comprehensive	Full Screen Display On A 21-inch 16:9 Minitor:57x~715x
Magnification	Full Screen Display On A 17-inch 16:9 Minitor:46x~578x
	Square Manual Working Stage 120*120*43mm, Moving Range 55*55*55mm
Working Stage	Joint Left/Right Moving Range 80mm, Joint Up/Down Range 150mm
Working Stage	Clamp Working Stage Dia.100mm, 360° Rotatable
	Round Titable Working Stage Moving Range 0-14.5mm, 45°-90° Inclined,



	Ring LEDs(Coaxial & Diffuse LED) Parameters		
Power	<3W		
Input Voltage	DC 5V		
Dimming Method	0-100% Linear Adjustment		
Contrio Drightman	Coaxial: ≥12000LX (Height 100mm)		
Centric Brightness	Diffuse Reflection: ≥42000LX (Height 100mm)		
N Of LED.	Coaxial Light: 13 Small Angle Highlighting Lamp Beads		
Number Of LEDs	Diffuse Light: 40 Bright White LEDs		
Color Temperature	5000K~5500K		
Adjustment Method	Separate Control (Independently Controlled By One Knob For One		
	Seven-color LED Parameters		
Power	<3W		
Input Voltage	DC 5V		
Dimming Method	0-100% Linear Adjustment		
	Red: 610um		
	Yellow: 600um		
	Warm White: 586um		
Comprehensive Magnification	Green: 528um		
g	White: 494um		
	Purple: 458um		
	Blue: 470um		
Adjustment Method	Brightness And Light Switching Are Controlled By Different Knobs		
	Software Environment		
	Microsoft ® Windows ® XP / 7 / 8 /8.1/10(32 & 64 bit)		
	CPU: Dual-core 3.0 GHz Or More CPU		
Windows System Demand	Memory: 4G Or More		
Demand	Network:10/100/1000Mbps Compatitable Interface		
	At Least 10 GB Available Hard Disk Space		
	Operating Environment		
Operating Temperature	0°C~ 40°C		
Storage Temperature	-20°C~ 60°C		
Operating Humidity	30~60%RH		
Storage Humidity	10~80%RH		





CM-3183 MOTORIZED FORENSIC DIGITAL COMPARISON MICROSCOPE

- Total Optical Magnification 2x~240x
- LWD Infinity Plan Achromatic Objective
- Left/Right, Split And Overlapping Image Comparision
- Separation Line Adjusting System
- Magnification Correcting System
- Full Motorized Function by Software Control



CM-3183 Motorized Digital Forensic Comparison Microscope,With Motorized Working Table		
Magnification	2x~240x	
Head	0-45° Titable Bionocular Head, Interpupilary Distance 48~75mm, Diopter +/-5 Adjustable	
Evenione	WF10x/22mm, High Eyepoint	
Eyepiece	WF20x/12mm, High Eyepoint	
Nosepiece	6 Hole Click Stop Nosepiece	
Objective	LWD Infinity Plan Achromatic Objective 0.5x, 1x, 1.5x, 2x, 4x,6x	
Objective	Auxiliary Lens 0.4x, 2.0x	
Working Distance	101mm	
View Field	Dia. 2.3~62mm	
Magnification Correcting	Magnification Correction System, With Correcting Lens	
Separation Line Adjusting	Seperation Line Adjust System In Back, With Special Designed Adjust Driver	
	Square Manual Working Stage 90*90mm, Moving Range 54*54*54mm	
Working Stage	Round Titable Working Stage Dia. 90mm, 0-45° Inclined, 360° Rotatable	
	Joint Left/Right Moving Range 54mm, Joint Up/Down Range 60mm	
	12V50W Fan Cooling Strong Halogen Light, Brightness Adjustable, 2pcs	
	5W LED Cold Light, High Brightness, Brightness Adjustable, 2pcs	
	Coaxial Light Lens, To Observe In Deep Hole, Or Smooth Object Surface, 2pcs	
Light Source	Polarizing Light Lens, To Eliminate Flare Lights And Dazzling Lights, 2pcs	
	Transmit Bottom Light (Built-in Working Stage)	
	Ultraviolet Light Lens, 2pcs	
	Filters: Red, Blue, Yellow, Green, 2pcs Each Color	
Adaptor	0.5x CCD Adapter For Digital Camera,1pc	
Adapter	Front View Photo Adapter 2.5X For SLR Digital Camera (Nikon And Canon)	



CCD Camera	Built-in 3.0M High Resolution Color CCD Camera, USB 2.0 Output, 2048*1536 Pixels, Pixel Size 3.2*3.2µm			
	Professional Forensic Image Analysis Software			
	Motorized/Manual Viewfield Changeover Full /Split /Overlapping Image	;		
Software	Motorized/Manual Control Working Stage X/Y/Elevation 3D Movement			
	Motorized/Manual Control Round Working Stage Rotation +/- Direction	Motorized/Manual Control Round Working Stage Rotation +/- Direction		
	Motorized/Manual Control To Change Objective Magnification			
Working Table	A18.1830 Include Motorized Working Table,			
Power	80~240V Wide Range Voltage			
Bullet Holder	Standard Bullet Holder 2 Sets, Bullet Holder Set for all kinds of Bullet, Cartridge and other Objects			
Dimension	Instrument Size 40*60*72cm			
	Optional Accessories			
Light Source	150W Cold Light Source, With Optical Fiber & Light Collector	A56.1821		
Bullet Holder	Motorized Bullet Holder 1 Set	A54.1813		

	Eyepiece 10X	Eyepiece 20X	Dhotograpaing	Moulsing
Objective	Mag./Viewfield φ22mm	Mag./Viewfield φ12mm	- Photograpging & Video System	Working Distance
1X/0.03	10Χ/φ22	20Χ/φ12		
1.5X/0.04	15X/φ15	30X/φ8	Measure	
2X/0.05	20Χ/φ11	40X/φ6	According to Monitor &	102mm
4X/0.072	40Χ/φ5.5	80X/φ3	Digital	102111111
6X/0.075	60X/φ3.7	120X/φ2	Camera	
0.5X/0.02	5X/φ44	10Χ/φ24		138mm



CM-3182 MOTORIZED FORENSIC COMPARISON MICROSCOPE

- Total Optical Magnification 2x~240x
- LWD Infinity Plan Achromatic Objective
- Left/Right, Split And Overlapping Image Comparision
- Separation Line Adjusting System
- Magnification Correcting System
- Full Motorized Function by Software Control



CM-3182 Motorized Digital Forensic Comparison Microscope, With Motorized Working Table			
Magnification	2x~240x		
Head	0-45° Titable Bionocular Head, Interpupilary Distance 48~75mm, Diopter +/-5 Adjustable		
Eveniese	WF10x/22mm, High Eyepoint		
Eyepiece	WF20x/12mm, High Eyepoint		
Nosepiece	6 Hole Click Stop Nosepiece		
Ohioativa	LWD Infinity Plan Achromatic Objective 0.5x, 1x, 1.5x, 2x, 4x,6x		
Objective	Auxiliary Lens 0.4x, 2.0x		
Working Distance	101mm		
View Field	Dia. 2.3~62mm		
Magnification Correcting	Magnification Correction System, With Correcting Lens		
Separation Line Adjusting	Seperation Line Adjust System In Back, With Special Designed Adjust Driver		
	Square Manual Working Stage 90*90mm, Moving Range 54*54*54mm		
Working Stage	Round Titable Working Stage Dia. 90mm, 0-45° Inclined, 360° Rotatable		
	Joint Left/Right Moving Range 54mm, Joint Up/Down Range 60mm		
	12V50W Fan Cooling Strong Halogen Light, Brightness Adjustable, 2pcs		
	5W LED Cold Light, High Brightness, Brightness Adjustable, 2pcs		
	Coaxial Light Lens, To Observe In Deep Hole, Or Smooth Object Surface, 2pcs		
Light Source	Polarizing Light Lens, To Eliminate Flare Lights And Dazzling Lights, 2pcs		
	Transmit Bottom Light (Built-in Working Stage)		
	Ultraviolet Light Lens, 2pcs		
	Filters: Red, Blue, Yellow, Green, 2pcs Each Color		
Adapter	0.5x CCD Adapter For Digital Camera,1pc		
Λυαμι ο ι	Front View Photo Adapter 2.5X For SLR Digital Camera (Nikon And Canon)		



CCD Camera	Built-in 3.0M High Resolution Color CCD Camera, USB 2.0 Output, 2048*1536 Pixels, Pixel Size 3.2*3.2µm			
	Professional Forensic Image Analysis Software			
	Motorized/Manual Viewfield Changeover Full /Split /Overlapping Imag	е		
Software	Motorized/Manual Control Working Stage X/Y/Elevation 3D Movemen	t		
	Motorized/Manual Control Round Working Stage Rotation +/- Direction			
	Motorized/Manual Control To Change Objective Magnification			
Power	80~240V Wide Range Voltage			
Bullet Holder	Standard Bullet Holder 2 Sets, Bullet Holder Set for all kinds of Bullet, Cartridge and other Objects			
Dimension	Instrument Size 40*60*72cm			
	Optional Accessories			
Light Source	150W Cold Light Source, With Optical Fiber & Light Collector	A56.1821		
Bullet Holder	Motorized Bullet Holder 1 Set	A54.1813		

	Eyepiece 10X	Eyepiece 20X	Photogranging	Working
Objective	Mag./Viewfield φ22mm	Mag./Viewfield φ12mm	- Photograpging & Video System	Working Distance
1X/0.03	10Χ/φ22	20Χ/φ12		
1.5X/0.04	15X/φ15	30X/φ8	Measure	
2X/0.05	20Χ/φ11	40X/φ6	According to	102mm
4X/0.072	40Χ/φ5.5	80X/φ3	- Monitor & 102r Digital	10211111
6X/0.075	60X/φ3.7	120X/φ2	Camera	
0.5X/0.02	5Χ/φ44	10Χ/φ24		138mm





Pre-shipment Inspection



CM-3185 FORENSIC COMPARISON MICROSCOPE

- Total Optical Magnification 3.8x~230x
- Left/Right, Split And Overlapping Image Comparision
- Separation Line Adjusting System
- Magnification Correcting System
- Halogen,LED,Polarizing & All Kinds Light Source



CM-	-3185 Digital Forensic Comparison Microscope Specification
Magnification	3.8x~230x
Head	Binocular Head, 30° Incline, Interpupilary Distance 48~75mm, Diopter +/-5 Adjustable
Evaniona	WF10x/22mm, High Eyepoint
Eyepiece	WF20x/12mm, High Eyepoint
Objective	5 Step Zoom Plan Objective 0.8x, 1.25x, 2x, 3.2x, 4.8x
Objective	Auxiliary Lens 0.4x, 2.0x
Working Distance	101mm
View Field	Dia. 2.3~62mm
Magnification Correcting	Magnification Correction System, With Correcting Lens
Separation Line	Separation Line Adjust System In Back, With Special Designed Adjust Driver
	Square Manual Working Stage 90*90mm, Moving Range 54*54*54mm
Working Stage	Round Titable Working Stage Dia. 90mm, 0-45° Inclined, 360° Rotatable
	Joint Left/Right Moving Range 54mm, Joint Up/Down Range 60mm
	12V50W Fan Cooling Strong Halogen Light, Brightness Adjustable, 2pcs
	5W LED Cold Light, High Brightness, Brightness Adjustable, 2pcs
Light Source	Coaxial Light Lens, To Observe In Deep Hole, Or Smooth Object Surface, 2pcs
Light oouroo	Polarizing Light Lens, To Eliminate Flare Lights And Dazzling Lights, 2pcs
	Ultraviolet Light Lens, 2pcs
	Filters: Red, Blue, Yellow, Green, 2pcs Each Color
Adapter	0.5x CCD Adapter For Digital Camera,1pc
Auapiei	Front View Photo Adapter 2.5X For SLR Digital Camera (Nikon And Canon)
Power	80~240V Wide Range Voltage
Bullet Holder	Standard Bullet Holder 2 Sets
Dimension	Instrument Size 37*30*63cm



	Optional Accessories	
Light Source	150W Cold Light Source, With Optical Fiber & Light Collector	A56.1821
Bullet Holder	Motorized Bullet Holder 1 Set	A54.1813
LCD Pad Digital Camera	9.7" LCD Pad Digital Camera, Android System,See A18.1825-LCD	A59.3520

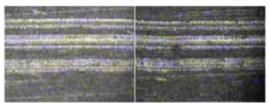
Mag./Viewfield		Eveniese 10V	Eveniese 00V	Photo	Video	Working
Objective	Bridge Body	Eyepiece 10X	Eyepiece 20X	Adapter	Adapter	Distance
0.8X		9.6X/φ28	19.2X/φ17			
1.25X		15Χ/φ18	19.2X/φ17			
2X	1.2X	24Χ/φ11	48X/φ7	2.5X	0.5X	101mm
3.2X		36Χ/φ7	77X/φ4.5			
4.8X		58X/φ4.2	115Χ/φ2.3			

Total Magnification with 0.8x objective, auxiliary lens 0.4x, WF10x eyepiece, magnification = 0.8*0.4*10*1.2=3.8x

Adjust the white balance



Wipe traces cutting docking



Bucket of pillow distortion correction



Histogram enhancement







CM-3188 FORENSIC COMPARISON MICROSCOPE

- Total Optical Magnification 2x~240x
- LWD Infinity Plan Achromatic Objective
- Left/Right, Split And Overlapping Image Comparision
- Separation Line Adjusting System
- Magnification Correcting System
- Halogen,LED,Polarizing & All Kinds Light Source



CM-3188 Forensic Comparison Microscope Specification				
Magnification	2x~240x			
Head	Binocular Head, 30° Incline, Interpupilary Distance 48~75mm, Diopter +/-5 Adjustable			
Eveniese	WF10x/22mm, High Eyepoint			
Eyepiece	WF20x/12mm, High Eyepoint			
Nosepiece	6 Hole Click Stop Nosepiece			
Objective	LWD Infinity Plan Achromatic Objective 0.5x, 1x, 1.5x, 2x, 4x,6x			
Objective	Auxiliary Lens 0.4x, 2.0x			
Working Distance	101mm			
View Field	Dia. 2.3~62mm			
Magnification Correcting	Magnification Correction System, With Correcting Lens			
	Square Manual Working Stage 90*90mm, Moving Range 54*54*54mm			
Working Stage	Round Titable Working Stage Dia. 90mm, 0-45° Inclined, 360° Rotatable			
	Joint Left/Right Moving Range 54mm, Joint Up/Down Range 60mm			
	12V50W Fan Cooling Strong Halogen Light, Brightness Adjustable, 2pcs			
	5W LED Cold Light, High Brightness, Brightness Adjustable, 2pcs			
Light Source	Coaxial Light Lens, To Observe In Deep Hole, Or Smooth Object Surface, 2pcs			
Light Gource	Polarizing Light Lens, To Eliminate Flare Lights And Dazzling Lights, 2pcs			
	Ultraviolet Light Lens, 2pcs			
	Filters: Red, Blue, Yellow, Green, 2pcs Each Color			
Adaptar	0.5x CCD Adapter For Digital Camera,1pc			
Adapter	Front View Photo Adapter 2.5X For SLR Digital Camera (Nikon And Canon)			
CCD Camera	Built-in 3.0M High Resolution Color CCD Camera,USB 2.0 Output,2048*1536 Pixels,Pixel Size 3.2*3.2µm			
Power	80~240V Wide Range Voltage			



Bullet Holder	Standard Bullet Holder 2 Sets, Bullet Holder Set for all kinds of Bullet, Cartridge					
Dimension	Instrument Size 43*34*65cm					
Optional Accessories						
Light Source	150W Cold Light Source, With Optical Fiber & Light Collector	A56.1821				
Software	Professional forensic image analysis software	A30.1821				
Bullet Holder	Motorized Bullet Holder 1 Set	A54.1813				
Digital Camera	9.7" LCD Pad Digital Camera, Android System, See A18.1828-LCD	A59.3520				

Mag./Viewfield	- Eyepiece 10X	Eyepiece 20X	Photo Adapter	Video Adapter	Working Distance
Objective					
1X	10Χ/φ21	20Χ/φ12	1.8X	- - 0.5X	101mm
1.5X	15X/φ15	30Χ/φ8	2.7X		
2X	20Χ/φ11	40X/φ6	4X		
4X	40Χ/φ6	80X/φ3	7X		
6X	60X/φ3.9	120Χ/φ2	11X		
0.5X	5Χ/φ60	10Χ/φ24	0.9X		143mm



- This model is an ideal instrument for police stations.
- Procuratorial organs and courthouses to identify finger prints, shot marks, tool traces, seals and writings.
- For colleges and universities to use for educational purposes.
- It is also suitable for banks, archeological studies, electronics researches, biological science and agriculture, etc.



HPLC Servicing, Validation, Trainings and Preventive Maintenance:

HPLC Servicing: HPLC Servicing: We have team of service engineers who can attend to any make of HPLC promptly @the most

affordable cost.

Trainings :We also take up preventive Maintenace to reduce downtime of HPLC's Trainings.

AMC's/CMC : AMC's/CMC : We offer user training both in-House and at customer sites on HPLC principles, operations, trouble-

shooting.

Validations :Validations :We have protocols for carrying out periodic Validations as per GLP/GMP/USFDA norms.

Instruments: We offer instruments/Renting Services Modules like pumps, detector etc. on Rent.






About Analytical Technologies

Analytical Technologies is synonymous for offering technologies for doing analysis and is the Fastest Growing Global Brand having presence in at least 96 countries across the global. Analytical Technologies Limited is an ISO:9001 Certified Company engaged in Designing, Manufaturing, Marketing & providing Services for the Analytical, Chromatography, Spectroscopy, Bio Technology, Bio Medical, Clinical Diagnostics, Material Science & General Laboratory Instrumentation. Analytical Technologies, India has across the Country operations with at least 4 Regional Offices, 6 Branch Offices & Service Centers. Distributors & Channel partners worldwide.

Our Products & Technologies



UV/VIS Spectro 2080+ Double Beam



Infra FTIR



Optima Gas Chromatograph 3007



Optima Gas Chromatograph 2979 Plus



Flash Chromatograph



Atomic Absorption Spectrophotometer



Liquid Partical Counter



Optical Emission Spectrophotometer



DSC/TGA



Semi Auto Bio Chemistry Analyzer



HEMA 2062 Hematology Analyzer



Micro Plate Reader/Washer



URINOVA 2800 Urine Analyzer



Total Organic Carbon 3800



Fully Automated CLIA



NOVA-2100 Chemistry Analyzer



PCR/Gradient PCR/ RTPCR



TOC Analyzer



Laser Particle Size Analyzer



Ion Chromatograph



Water purification system

Regulatory compliances



Corporate Social Responsibility

Analytical Foundation is a nonprofit organization (NGO) found for the purpose of:



1.Research & Innovation Scientist's awards/QC Professional Award: Quality life is possible by innovation only and the innovation is possible by research only, hence ANALYTICAL FOUNDATION is committed to identify such personallities for their contributions across various field of Science and Technology and awarding them yearly. To participate for award, send us your details of research / testing / publication at Info@analyticalfoundation.org

- 2. Improving quality of life by offering YOGA Training courses, Work shops/Seminars etc.
- 3. ANALYTICAL FOUNDATION aims to DETOXIFY human minds, souls and body by means of yoga, Meditation, Ayurveda, Health Care, Awards, Media, Events, Camps etc.

Reach us @





HPLC Solutions MultipleLabs Analytical Bio-Med Analytical Distributors Analytical Foundation (Trust)